

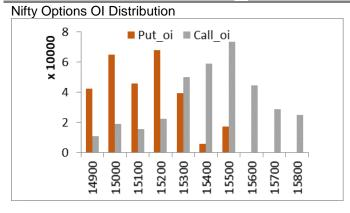
Daily Derivative Report

27TH MAY 2021

Nifty Futures View						
Nifty Active Futures	15303					
Nifty Active Futures OI	5444250					
Change in OI	-2185575					
Premium / Discount	-8.00					
Inference	Short Covering					

Volatility						
India VIX Index	20.87					
Nifty ATM Call IV	15.38					
Nifty ATM Put IV	15.58					
PCR Index Options	1.38					
PCR F&O Total	0.92					

Bank Nifty Future View						
BankNifty Active Futures	34724.00					
BankNifty Active Futures OI	9,74,725					
Change in OI	1243840					
Premium / Discount	-56.00					
Inference	Long Unwinding					



HIGHLIGHTS:

Nifty futures closed at 15303 on a positive note with 28.65% decrease in open interest indicating Short Covering.

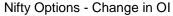
Nifty Futures closed at a discount of 8 points compared to previous day premium of 15 points.

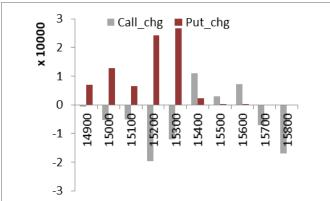
BankNifty closed at 34724 on a negative note with 26.97 % decrease in open interest indicating Long Unwinding

BankNifty Futures closed at a discount of 56 points compared to the previous day premium of 42 points.

FII's were **Buyers** in **Index Futures** to the tune of **1290** crores and were **Buyers** in **Index Options** to the tune of **4267** crores, **Sellers** in the Stock Futures to the tune of **706** crores. **Net Buyers** in derivative segment to the tune of **4754** crores.

India VIX index is at 20.87 v/s 19.13.Nifty ATM call option IV is currently 15.38 whereas Nifty ATM put option IV is quoting at 15.58 $\,$





Index options PCR is at 1.38 v/s 1.22 & F&O Total PCR is at 0.92.

Among stock futures Long Build up are **PIDILITE SUNTV**, **BAJAJFINSV & AUBANK** may remain strong in coming session.

Stock which witnessed Short Build up are **ESCORTS**, **IDEA**, **M&MFIN** & **ITC** may remain weak in coming session.

Nifty Put options OI distribution shows that 15200 has highest OI concentration followed by 15000 & 14500 which may act as support for current expiry.

Nifty Call strike 15500 followed by 15400 witnessed significant OI concentration and may act as resistance for current expiry.

SECURITIES IN BANPERIOD: AMARAJABAT, CANBK

Stock Futures - Long Build

Symbol	Fut Price	% Chg	Open Interest	% Chg
PIDILITIND	2099.20	2.28%	2600000.00	11.09%
SUNTV	540.05	3.95%	13825500.00	9.08%
BAJAJFINSV	11887.85	4.41%	861225.00	8.84%
AUBANK	965.40	0.05%	2940000.00	7.42%

Stock Futures - Short Build Up

Symbol	Fut Price	% Chg	Open Interest	% Chg
ESCORTS	1139.95	-1.15%	4192100.00	12.63%
IDEA	8.55	0.00%	833840000.00	7.29%
M&MFIN	155.75	-1.17%	42360000.00	4.95%
ITC	210.80	-0.19%	154534400.00	4.83%



Nifty 50 Open Interest (OI) Dashboard

HIGHEST OPEN INTEREST IN NIFTY 50 - STOCKS CE & PE						
NIFTY 50	CE STRIKE	CE OI	СМР	PE Strike	PE OI	
ADANIPORTS	800	1577500	758	750	492500	
ASIANPAINT	2600	174000	2940	2600	199200	
AXISBANK	740	1509600	734.65	700	1479600	
BAJAJ-AUTO	4200	62750	4170	4000	57000	
BAJAJFINSV	12000	38500	11900	10000	42875	
BAJFINANCE	6000	216625	5768.55	5000	155125	
BHARTIARTL	540	3146700	525.35	540	1062474	
BPCL	480	3463200	470.25	450	1589400	
BRITANNIA	3500	165200	3417.5	3300	47000	
CIPLA	1000	594100	946	900	455650	
COALINDIA	160	5821200	145.9	140	2188200	
DIVISLAB	4200	80600	4100	3600	40000	
DRREDDY	5300	195875	5285	4500	54125	
EICHERMOT	2500	87500	2647.95	2500	89600	
TATACONSUM	700	658800	641.55	600	238950	
GRASIM	1420	103075	1408	1300	56525	
HCLTECH	990	868000	946	920	265300	
HDFC	2600	432600	2574	2500	208200	
HDFCBANK	1500	955350	1477	1440	776600	
HDFCLIFE	700	664400	659	600	481800	
HEROMOTOCO	3000	217500	2967	2800	59100	
HINDALCO	400	2818650	381.4	380	1212600	
HINDUNILVR	2500	223800	2354.75	2200	80400	
ICICIBANK	660	1986875	653.85	600	2135375	
INDUSINDBK	1000	571500	996.5	900	456300	

HIGHE	ST OPEN INTE	REST IN NIF	TY 50 - STC	CKS CE & P	<u>E</u>
NIFTY 50	CE STRIKE	CE OI	СМР	PE Strike	PE OI
INFY	1400	937800	1395	1360	521400
IOC	115	3900000	111.9	95	3035500
ITC	220	7817600	210.9	200	3097600
JSWSTEEL	800	1350000	683.85	600	484650
KOTAKBANK	1800	666800	1740.95	1700	217600
LT	1500	462875	1474	1380	301300
M&M	800	813400	823.15	800	591500
MARUTI	7200	81200	7024	6000	76900
NESTLEIND	18000	11500	17540.15	16000	5200
NTPC	110	16313400	111.15	110	4856400
ONGC	115	14352800	113.5	100	1717100
POWERGRID	240	3676000	225.9	200	844000
RELIANCE	2000	2429500	1967	1900	398000
SBILIFE	1000	829500	971	970	148500
SBIN	420	4318500	412	400	2995500
SHREECEM	29000	3300	27060	26000	325
SUNPHARMA	700	2349200	704.25	600	474600
TATAMOTORS	350	6831450	315.15	290	2781600
TATASTEEL	1200	2063800	1080.05	1000	1006400
TCS	3200	339000	3158	3000	163800
TECHM	1100	115200	1007.75	900	126600
TITAN	1600	175125	1584.5	1400	228375
ULTRACEMCO	6700	66300	6580	6000	27500
UPL	820	371800	811	650	660400
WIPRO	550	905600	527.25	450	699200

Participant wise Change in Open Interest for Today.

	INDEX	FUTURE	STOCK	FUTURE	INDEX	CALLS	INDEX	PUTS
	LONG	SHORT	LONG	SHORT	LONG	SHORT	LONG	SHORT
FII	11998	-434	-14013	-4737	48432	25132	48420	28164
DII	-9	-160	-6	5166	0	0	1686	0
PRO	-1848	4088	-3847	-2372	-14136	-5450	9459	76520
CLIENT	3728	10375	8635	-7288	46679	61293	189575	144456
TOTAL	13869	13869	-9231	-9231	80975	80975	249140	249140

For private circulation only



Disclosures:

The following Disclosures are being made in compliance with the SEBI Research Analyst Regulations 2014 (herein after referred to as the Regulations).

- 1. Axis Securities Ltd. (ASL) is a SEBI Registered Research Analyst having registration no. INH000000297. ASL, the Research Entity (RE) as defined in the Regulations, is engaged in the business of providing Stock broking services, Depository participant services & distribution of various financial products. ASL is a subsidiary company of Axis Bank Ltd. Axis Bank Ltd. is a listed public company and one of India's largest private sector bank and has its various subsidiaries engaged in businesses of Asset management, NBFC, Merchant Banking, Trusteeship, Venture Capital, Stock Broking, the details in respect of which are available on www.axisbank.com.
- 2. ASL is registered with the Securities & Exchange Board of India (SEBI) for its stock broking & Depository participant business activities and with the Association of Mutual Funds of India (AMFI) for distribution of financial products and also registered with IRDA as a corporate agent for insurance business activity.
- 3. ASL has no material adverse disciplinary history as on the date of publication of this report.
- 4. I/We, authors (Research team) and the name/s subscribed to this report, hereby certify that all of the views expressed in this research report accurately reflect my/our views about the subject issuer(s) or securities. I/We (Research Analyst) also certify that no part of my/our compensation was, is, or will be directly or indirectly related to the specific recommendation(s) or view(s) in this report. I/we or my/our relative or ASL or its Associate does not have any financial interest in the subject company. Also I/we or my/our relative or ASL or its Associates may have beneficial ownership of 1% or more in the subject company at the end of the month immediately preceding the date of publication of the Research Report. Since associates of ASL are engaged in various financial service businesses, they might have financial interests or beneficial ownership in various companies including the subject company/companies mentioned in this report. I/we or my/our relative or ASL or its associate does not have any material conflict of interest. I/we have not served as director / officer, etc. in the subject company in the last 12-month period.

Research Team

Sr. No	Name	Designation	E-mail	
1	Rajesh Palviya	Technical & Derivative Analyst - (Head)	rajesh.palviya@axissecurities.in	
2	Rahil Vora	Derivative Analyst	rahil.vora@axissecurities.in	
3	Hemang.Gor	Derivative Analyst	hemang.gor@axissecurities.in	

- 5. ASL or its Associates has not received any compensation from the subject company in the past twelve months. I/We or ASL or its Associate has not been engaged in market making activity for the subject company.
- 6. In the last 12-month period ending on the last day of the month immediately preceding the date of publication of this research report, ASL or any of its associates may have:
 - i. Received compensation for investment banking, merchant banking or stock broking services or for any other services from the subject company of this research report and / or;
 - ii. Managed or co-managed public offering of the securities from the subject company of this research report and / or;
 - iii. Received compensation for products or services other than investment banking, merchant banking or stock broking services from the subject company of this research report;

ASL or any of its associates have not received compensation or other benefits from the subject company of this research report or any other third-party in connection with this report.

Term& Conditions:

This report has been prepared by ASL and is meant for sole use by the recipient and not for circulation. The report and information contained herein is strictly confidential and may not be altered in any way, transmitted to, copied or distributed, in part or in whole, to any other person or to the media or reproduced in any form, without prior written consent of ASL. The report is based on the facts, figures and information that are considered true, correct, reliable and accurate. The intent of this report is not recommendatory in nature. The information is obtained from publicly available media or other sources believed to be reliable. Such information has not been independently verified and no guaranty, representation of warranty, express or implied, is made as to its accuracy, completeness or correctness. All such information and opinions are subject to change without notice. The report is prepared solely for informational purpose and does not constitute an offer document or solicitation of offer to buy or sell or subscribe for securities or other financial instruments for the clients. Though disseminated to all the customers simultaneously, not all customers may receive this report at the same time. ASL will not treat recipients as customers by virtue of their receiving this report.

For private circulation only 3







Disclaimer:

Nothing in this report constitutes investment, legal, accounting and tax advice or a representation that any investment or strategy is suitable or appropriate to the recipient's specific circumstances. The securities and strategies discussed and opinions expressed, if any, in this report may not be suitable for all investors, who must make their own investment decisions, based on their own investment objectives, financial positions and needs of specific recipient.

This report may not be taken in substitution for the exercise of independent judgment by any recipient. Each recipient of this report should make such investigations as it deems necessary to arrive at an independent evaluation of an investment in the securities of companies referred to in this report (including the merits and risks involved), and should consult its own advisors to determine the merits and risks of such an investment. Certain transactions, including those involving futures, options and other derivatives as well as non-investment grade securities involve substantial risk and are not suitable for all investors. ASL, its directors, analysts or employees do not take any responsibility, financial or otherwise, of the losses or the damages sustained due to the investments made or any action taken on basis of this report, including but not restricted to, fluctuation in the prices of shares and bonds, changes in the currency rates, diminution in the NAVs, reduction in the dividend or income, etc. Past performance is not necessarily a guide to future performance. Investors are advised to see Risk Disclosure Document to understand the risks associated before investing in the securities markets. Actual results may differ materially from those set forth in projections. Forward-looking statements are not predictions and may be subject to change without notice.

ASL and its affiliated companies, their directors and employees may; (a) from time to time, have long or short position(s) in, and buy or sell the securities of the company(ies) mentioned herein or (b) be engaged in any other transaction involving such securities or earn brokerage or other compensation or act as a market maker in the financial instruments of the company(ies) discussed herein or act as an advisor or investment banker, lender/borrower to such company(ies) or may have any other potential conflict of interests with respect to any recommendation and other related information and opinions. Each of these entities functions as a separate, distinct and independent of each other. The recipient should take this into account before interpreting this document.

ASL and / or its affiliates do and seek to do business including investment banking with companies covered in its research reports. As a result, the recipients of this report should be aware that ASL may have a potential conflict of interest that may affect the objectivity of this report. Compensation of Research Analysts is not based on any specific merchant banking, investment banking or brokerage service transactions. ASL may have issued other reports that are inconsistent with and reach different conclusion from the information presented in this report.

Neither this report nor any copy of it may be taken or transmitted into the United State (to U.S. Persons), Canada, or Japan or distributed, directly or indirectly, in the United States or Canada or distributed or redistributed in Japan or to any resident thereof. If this report is inadvertently sent or has reached any individual in such country, especially, USA, the same may be ignored and brought to the attention of the sender. This report is not directed or intended for distribution to, or use by, any person or entity who is a citizen or resident of or located in any locality, state, country or other jurisdiction, where such distribution, publication, availability or use would be contrary to law, regulation or which would subject ASL to any registration or licensing requirement within such jurisdiction. The securities described herein may or may not be eligible for sale in all jurisdictions or to certain category of investors.

The Disclosures of Interest Statement incorporated in this document is provided solely to enhance the transparency and should not be treated as endorsement of the views expressed in the report. The Company reserves the right to make modifications and alternations to this document as may be required from time to time without any prior notice. The views expressed are those of the analyst(s) and the Company may or may not subscribe to all the views expressed therein.

Copyright in this document vests with Axis Securities Limited.

Axis Securities Limited, SEBI Single Reg. No.- NSE, BSE & MSEI – INZ000161633, ARN No. 64610, CDSL-IN-DP-CDSL-693-2013, SEBI-Research Analyst Reg. No. INH 000000297, SEBI Portfolio Manager Reg. No.- INP000000654, Main/Dealing off.- Unit No. 2, Phoenix Market City, 15, LBS Road, Near Kamani Junction, Kurla (west), Mumbai-400070, Tel No. – 022 40508080 / 022 61480808, Reg. off.- Axis House, 8th Floor, Wadia International Centre, PandurangBudhkar Marg, Worli, Mumbai – 400 025.Compliance Officer: AnandShaha, E-Mail ID: compliance.officer@axisdirect.in,Tel No: 022-42671582.

For private circulation only